Table of contents

ELECMARKETING

CREATOR: Elecmarketing Group

Mounting panel: MCP panel Power supply 3Phase 400 Vac/50HZ

Checked by: ENG.MOUSAVI

ELECMARKETING **

Creator: Elecmarketing company

Project name: Booster pump - 3 DRIVE - 3 Pump

Panel name: Booster pump panel Working mode: FULL DRIVE

Description	Page	Description	Page
Table of contents	1	Drive circuit diagram 1	6
Symbol table	2	Drive circuit diagram 2	7
INCOMING	3	Booster pump overview	8
Power circuit diagram	4	Panel layout	9
Controller schematic diagram	5		





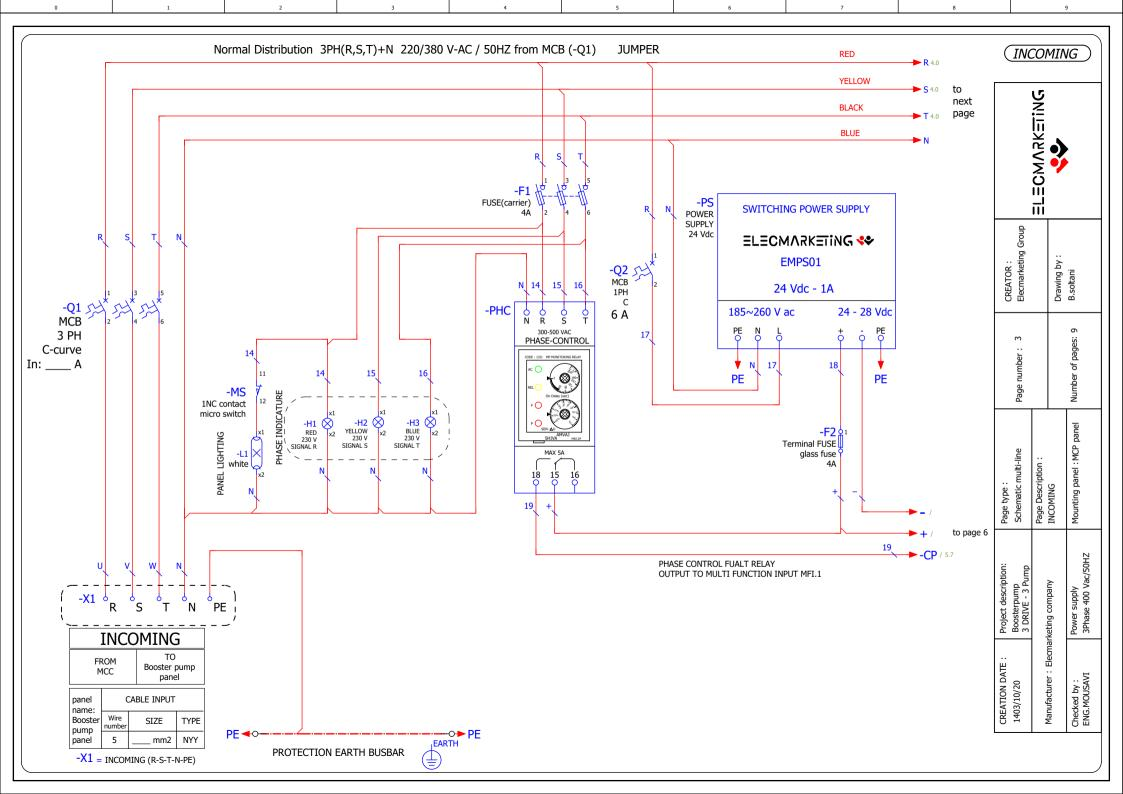
Scan: Telegram channel

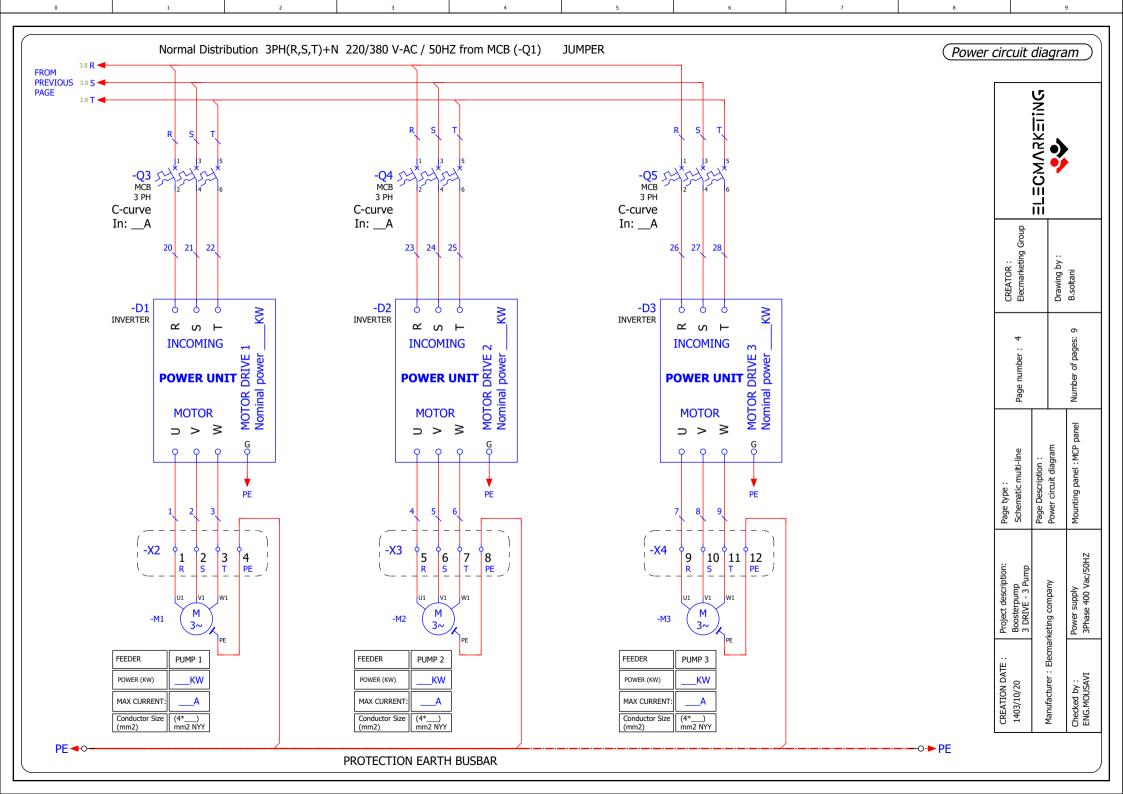
Symbol table

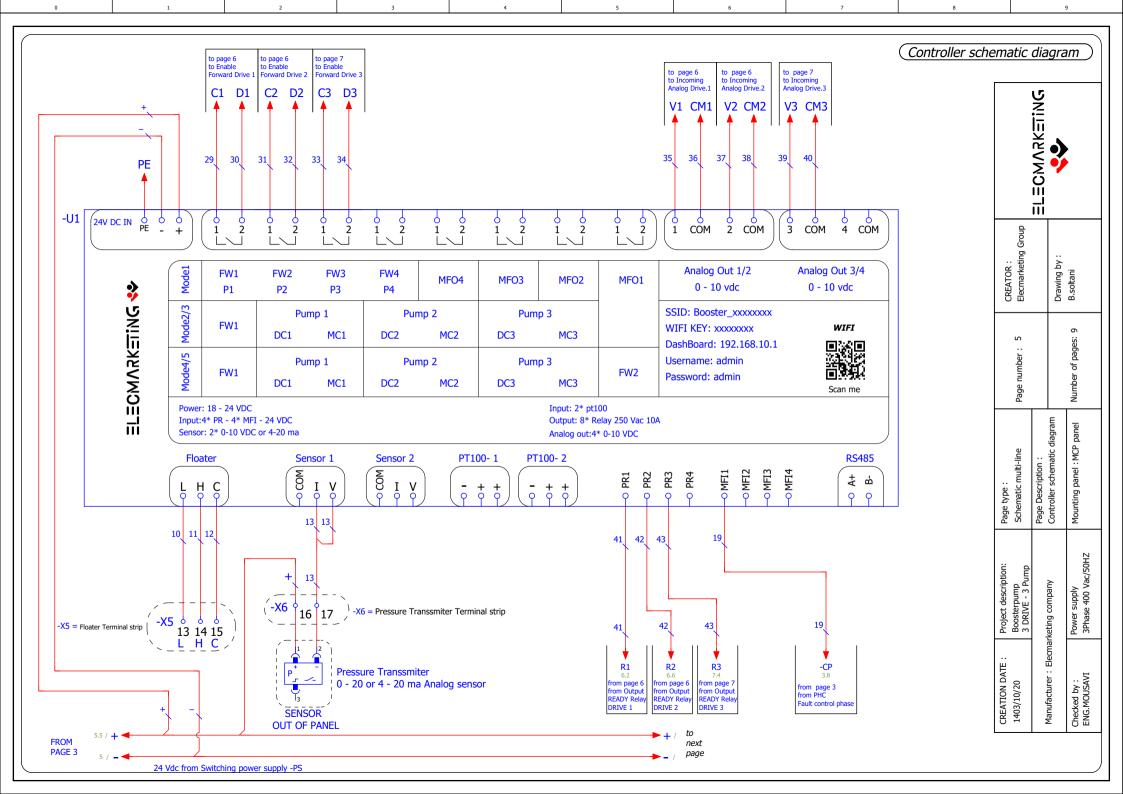
TAG	SIGN	DESCRIPTION	SYMBOL`s NAME	TAG	SIGN	DESCRIPTION	SYMBOL`s NAME
	NC NO	Auxiliary contact of control circuit diagram NO=normaly open NC=normaly close	CONTACT	-Q	1	MOTOR PROTECTION CIRCUIT BREAKER کلید حفاظتی اضافه بار موتور	МРСВ
-U	ELECM∧RKETING ❖❖	Booster pump automatic control panel پنل کنترل اتوماتیک برنامه بوستر پمپ	Booster panel	-Q	14 14 6 14 14 15 15 15 15 15 15 15 15 15 15 15 15 15	Miniature circuit-breaker (3ph) کلید مینیاتوری سه فاز	МСВ
-PS	SWITCHING POWER SUPPLY INPUT: 1000-240 V ac OUTPUT: 24 V dc-2 A	Switching power supply 24 Vdc منبع تغذیه 24 ولت مستقیم	POWER SUPPLY	-Q	H [*]	Miniature circuit-breaker (1ph) کلید مینیاتوری تکفاز	МСВ
-P	F-√-\ 113 14	Position selector switch (manually operated)-(0/1) کلید فرمان دو حالته	SELECTOR SWITCH	-F	\$\dagger\psi\psi\psi_	Modular fuse carrier (3ph) فیوز کاریر	FUSE
-m	M 1~	FAN automat temperator controller فن تهویه هوا تابلو	FAN	-R	<u></u>	Relays, contactors رله با کنتاکت های نرمال باز و بسته	Relay
-SOC		Internal 1ph socket پریز تابلویی	socket	-PHC		control phase protection relay رله حفاظتی کنترل فاز	PHASE CONTROL
-F	o Q	Terminal FUSE with glass fuse ترمینال فیوز	TERMINAL FUSE	-K		CONTACTOR (3ph) کنتاکتور	POWER RELAY
-H	\operatorname{\	LAMP SIGNALING چراغ سیگنال	SIGNAL	AUTO HAND	. ► → \	Position selector switch (AUTO HAND)-(0/1/2) کلید فرمان سـه حالته دسـتی و اتومات	SELECTOR SWITCH
-X	ό φ	TERMINAL BLOCK ترمینال ریلی تابلویی	TERMINAL	-K	<u></u>	COIL of contactor بویین کنتاکتور ics and current rating : according to des	BOIIN

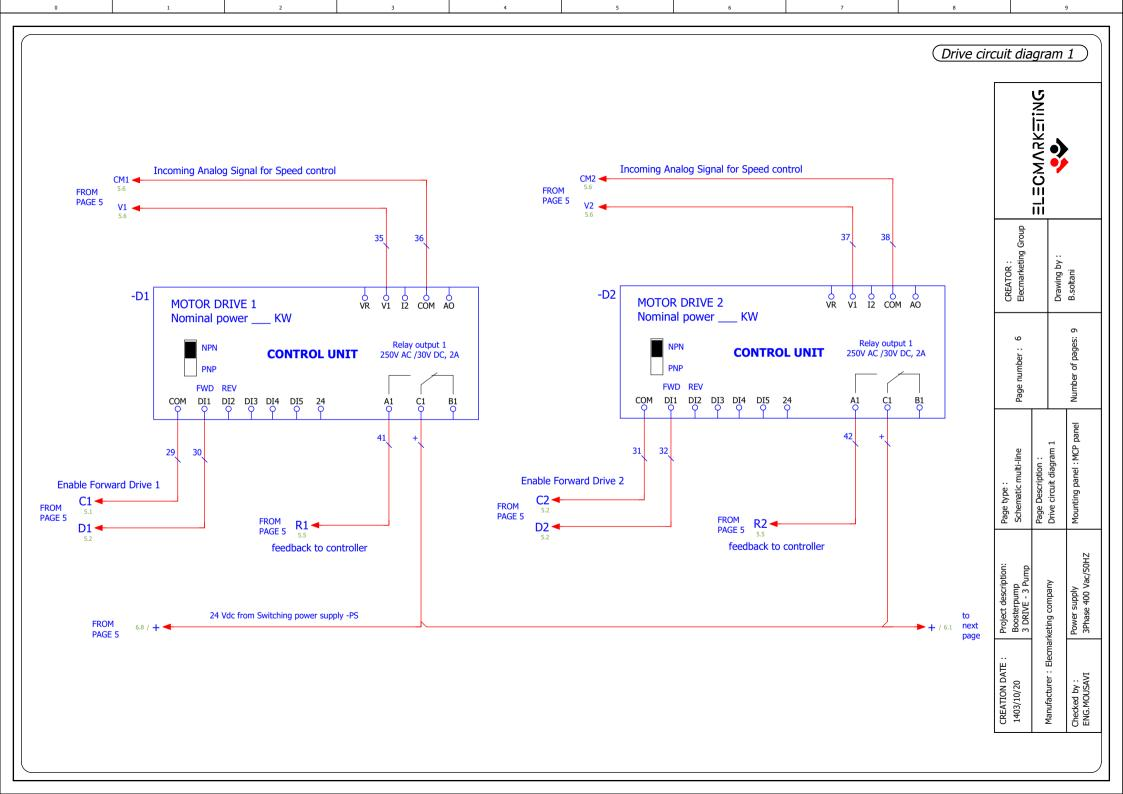
Page type : CREATOR : Graphic Elecmarketing Group Page Description : Symbol table Symbol table Drawing by : Mounting panel : MCP panel Number of pages: 9	Page number: 2 Page number: 9 Page number 9
.p panel	ion: Page type : Graphic Page Description : Symbol table Mounting panel : MCP panel
.p panel	ion: Page type : Graphic Page Description : Symbol table Mounting panel : MCP panel
	Project description: Boosterpump 3 DRIVE - 3 Pump rketing company Power supply 3Phase 400 Vac/50HZ

NOTE : technical charactristics and current rating : according to design توجه: مشخصات فنی و جریان نامی تجهیزات : مندرج در نقشه







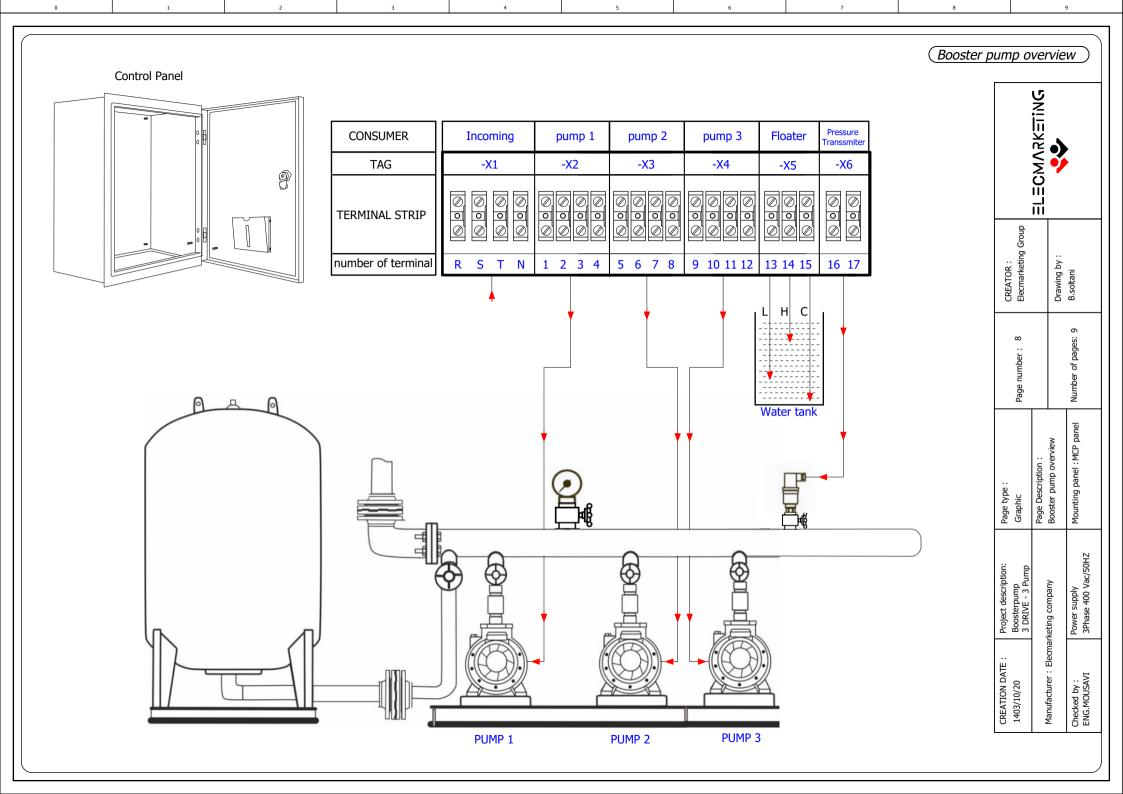


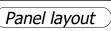
Drive circuit diagram 2



	Incoming Analog Signal for Speed control
FROM PAGE 5 V3	39 40
	-D3 MOTOR DRIVE 3 VR V1 12 COM AO Nominal power KW
	PNP FWD REV COM DI1 DI2 DI3 DI4 DI5 24 A1 C1 B1 43 +
FROM PAGE 5 C3 5.2 D3 5.3	FROM PAGE 5 5.6 feedback to controller
FROM PREVIOUS / +	24 Vdc from Switching power supply -PS

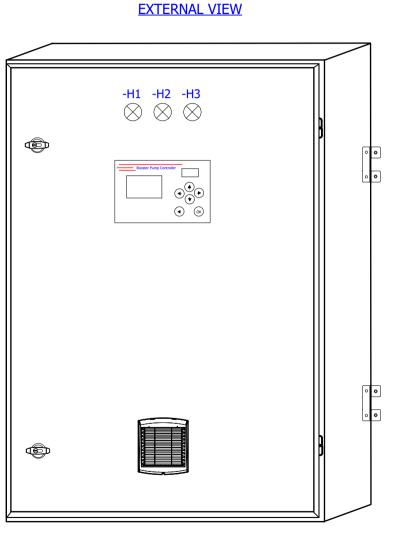
	= =CMARK=TIN	?	•
CREATOR: Elecmarketing Group		Drawing by:	B.soltani
Page number: 7			Number of pages: 9
Page type : Schematic multi-line	Page Description:	Drive circuit diagram 2	Mounting panel : MCP panel
Project description: Boosterpump 3 DRIVE - 3 Pump	Manufacturer : Elecmarketing company		Power supply 3Phase 400 Vac/50HZ
CREATION DATE: 1403/10/20			Checked by : ENG.MOUSAVI

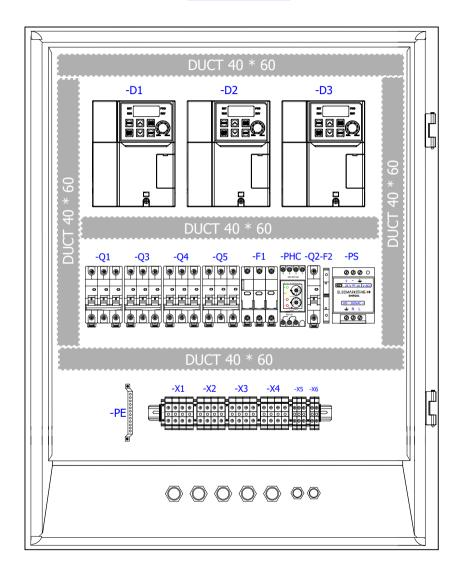






INTERNAL VIEW





CREATOR: Elecmarketing Group		Drawing by :	B.soltani
Page number: 9			Number of pages: 9
Page type : Panel layout	Page Description :	Panel layout	Mounting panel : MCP panel
Project description: Boosterpump 3 DRIVE - 3 Pump	Manufacturer : Elecmarketing company		Power supply 3Phase 400 Vac/50HZ
CREATION DATE : 1403/10/20		Manuracurer: Elecmar	Checked by : ENG.MOUSAVI